## Los Angeles County Department of Public Health Oral Health Program

# Overview of the LAC Dental Safety Net Using GIS Maps

Maritza Cabezas, DDS, MPH
Dental Director





## Facts About Los Angeles County

## • LA County:

- Population: estimated to be more than 10 million
- The most populous and most diverse county in the US
- Size: 4,058 square miles
- The county is larger than the combined areas of the states of Rhode Island and Delaware

## Cities in Los Angeles County:

- There are 88 cities in LA County
- LA City is the 2<sup>nd</sup> most populous city in the United States
   (New York City is the most as is consists of 5 boroughs/counties)
- Approximately 10% of county residents live outside of the 88 cities in "unincorporated areas


## Facts About Los Angeles County


- The population of Los Angeles County is larger than 41 of the 50 states.
- More that 25% of California residents live in LAC
- Population density is very high: 2,420 people per square mile
- Los Angeles County has the highest number of millionaires and the largest number of homeless people of any county





## How can one plan for dental expansion in this vast and complex environment?















Using a geographic information system (GIS). GIS is a system designed to capture, store, manipulate, analyze, manage, and present all types of spatial or geographical data.





## Mapping Categories by funding Sources

#### DHS FUNDED

My Health LA (MHLA) – robust network of clinics Comprehensive Health Centers (CHC) Graduate Medical/Dental Education

#### NON-DHS FUNDED

Federally Qualified Health Centers (FQHCs)
Community Clinics

DENTAL SCHOOLS





## 1999 Dental Public-Private Partnership (PPP) is Born...

• "...In an effort to fulfill the overall mission DHS sought to sustain long-term partnerships between the Department and private/community safety net providers who share a commitment to serve the indigent..."





## Who is eligible?

- Program of last resort, therefore for patients who lack third-party coverage (i.e., Denti-Cal, Healthy Families, Healthy Kids, etc.) or private dental insurance.
- Must prove LAC residency (e.g., utility bill, driver's license, Matricula Consular, etc.)
- Net family income at or below 138% of the Federal Poverty Level





## 37% Increase per Year

## Starting point (2001):

- 13 clinics with an average of 2.5 chairs per clinic for a total of 33 chairs

## <u>14 years later (2015)</u>:

- -43 clinics with an average 4 chairs.
- -Total of 172 chairs

This is a total, net increase of chairs by 520% COUNTY OF LOS ANGELES Public Health

### MHLA dental clinics

- ARROYO VISTA FAMILY HEALTH FOUNDATION:
  - 2 Sites Both in East LA
- ANTELOPE VALLEY COMMUNITY CLINIC:
  - Palmdale
  - Lancaster
- CHILDREN'S DENTAL FOUNDATION:
  - Long Beach
  - Bellflower
  - Catalina Island





- CHINATOWN SERVICE CENTER:
  - Chinatown LA
- CLINICA MSR. OSCAR A. ROMERO:
  - 2 Sites one downtown and the other East LA
- COMPREHENSIVE COMMUNITY HEALTH CENTER:
  - Glendale
- COMMUNITY HEALTH ALLIANCE OF PASADENA:
  - Pasadena





- EAST VALLEY COMMUNITY HEALTH CENTER, INC:
  - West Covina
  - Pomona
- EISNER PEDIATRIC AND FAMILY MEDICAL CENTER:
  - Downtown
- EL PROYECTO DEL BARRIO:
  - Winnetka





- HERALD CHRISTIAN HEALTH CENTER:
  - San Gabriel
- LOS ANGELES CHRISTIAN HEALTH CENTER
  - Downtown LA
- MISSION CITY COMMUNITY NETWORK, INC:
  - North Hills
  - Northridge
- NORTHEAST VALLEY HEALTH CORPORATION:
  - Sun Valley
- City of San Fernando





### • QUEENSCARE FAMILY CLINICS:

- Eagle Rock
- Echo Park
- Hollywood
- Sunol
- East LA

#### • THE SABAN FREE CLINIC:

- North Hollywood and
- Next to the Beverly Center





#### • ST. JOHN'S WELL CHILD AND FAMILY CENTER:

- Lincoln Heights,
- Compton,
- Hoover,
- Dominguez,
- Los Angeles,
- Hyde Park, and
- Compton

#### • VALLEY COMMUNITY HEALTHCARE:

- North Hollywood





- SOUTH BAY FAMILY HEALTHCARE CENTER: -
  - Redondo Beach
  - Gardena (closed at the moment)
- VENICE FAMILY CLINIC:
  - Santa Monica
- WATTS HEALTHCARE CORPORATION:
  - Compton





## Comprehensive Health Centers

- EL MONTE COMPREHENSIVE HEALTH CENTER
  - 10953 Ramona Boulevard, El Monte 91731
- HUDSON COMPREHENSIVE HEALTH CENTER
  - 2829 S. Grand Avenue, Los Angeles 90007
- HUMPHREY COMPREHENSIVE HEALTH CENTER
  - 5850 S. Main Street, Los Angeles 90003
- LONG BEACH COMPREHENSIVE HEALTH CENTER
  - 1333 Chestnut Avenue, Long Beach 90813
- ROYBAL COMPREHENSIVE HEALTH CENTER
  - 245 S. Fetterly Avenue, Los Angeles 90022
- MID VALLEY COMPREHENSIVE HEALTH CENTER
  - 7515 Van Nuys Blvd. Van Nuys 91408





## Additional Sites:

• DHS ADDITIONAL SITES- Medical Affiliations:

Rancho Los Amigos National Rehabilitation Center

LAC + USC Medical Center

Martin Luther King, Jr. Outpatient Center

Harbor-UCLA Medical Center

High Dessert Regional Health Center

## DENTAL SCHOOLS

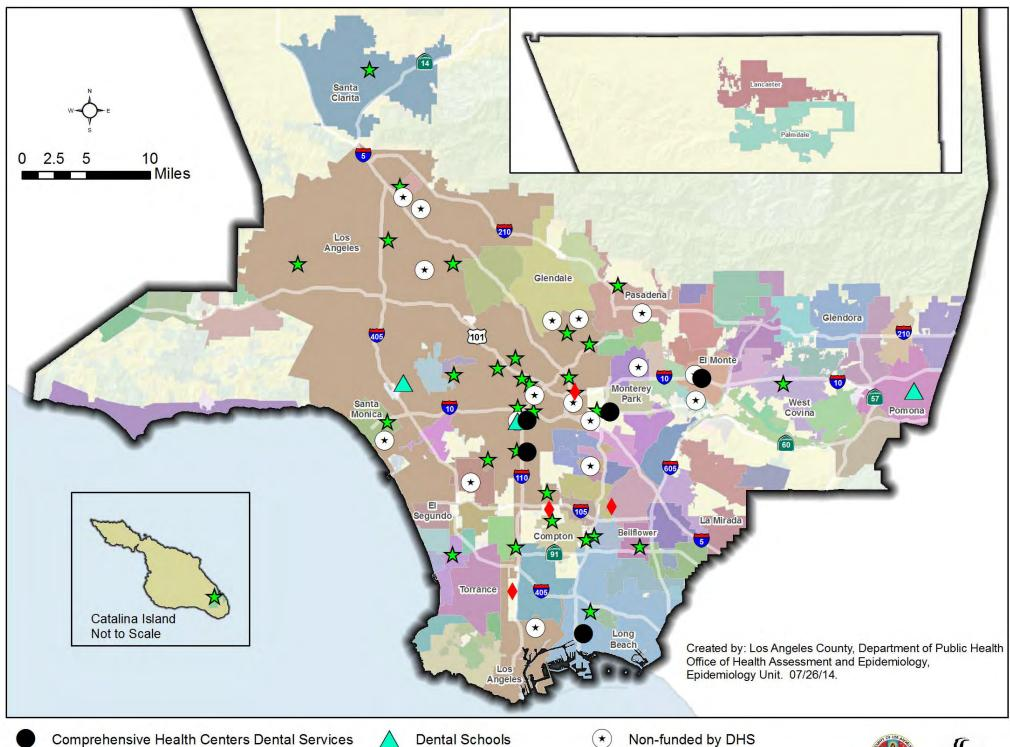
Herman Ostrow School of Dentistry of USC


College of Dental Medicine at Western University

UCLA School of Dentistry











**Dental Schools** 









#### **Dental Services in Los Angeles County**



Web Mapping Application by dmorales 11 Last Modified: April 14, 2015 (0 ratings, 152 views)

Facebook Twitter

OPEN -

/ EDIT

X DELETE MOVE -

ATTACH CODE

CONFIGURE APP

#### Description

Free or low-cost Dental Services within Los Angeles County.

#### **Properties**

http://www.arcgis.com/apps/MapSeries/?appid=8d3ecd2c44844e8c96be77d483e2e9ad URL

Code Attachment None

Purpose Ready To Use JavaScript API

Shared with Everyone (public) Tags Story Map, Map Series

Credits

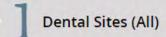
Size 6 KB Delete Protection Disabled

Extent

Comments (0)

Add a Comment

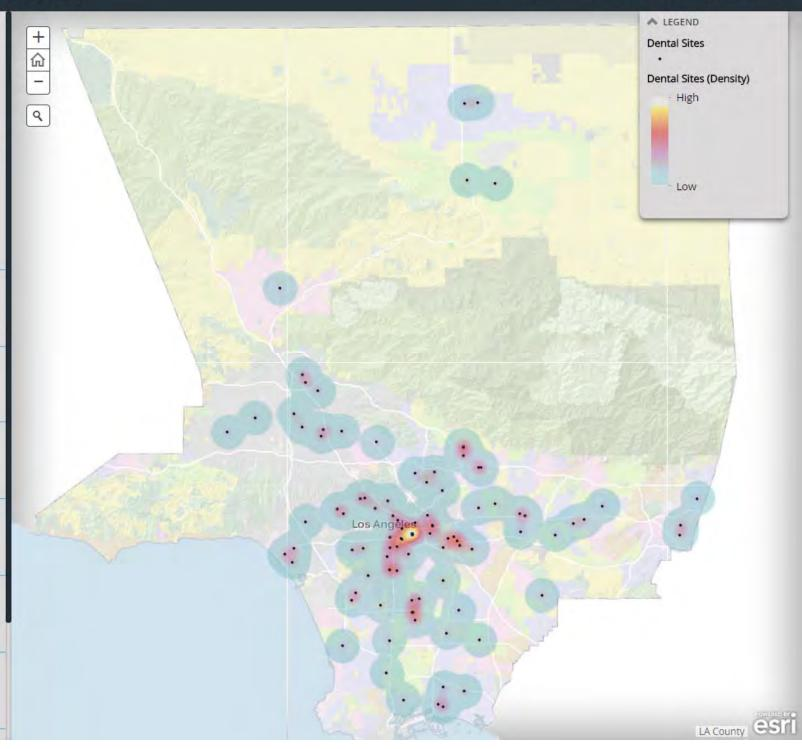
PUBLISH COMMENT







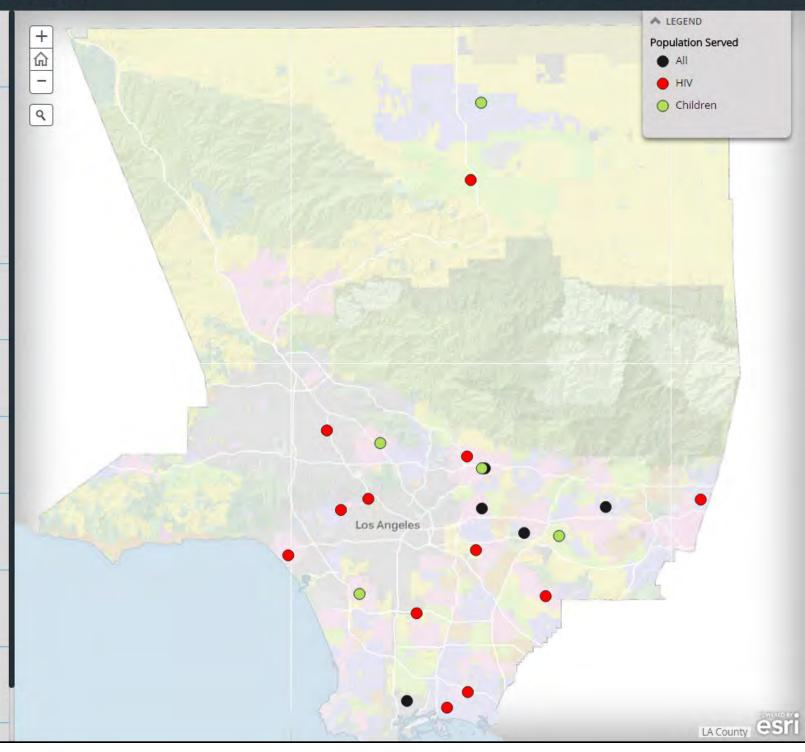
- 2 Community Clinics
  - Comprehensive Health Centers
- Dental Schools
  - DHS Medical/Dental Education
- School-Based



- Dental Sites (All)
- **Community Clinics**

**Community Clinics in Los** Angeles County that offer free or low-cost Dental Services.

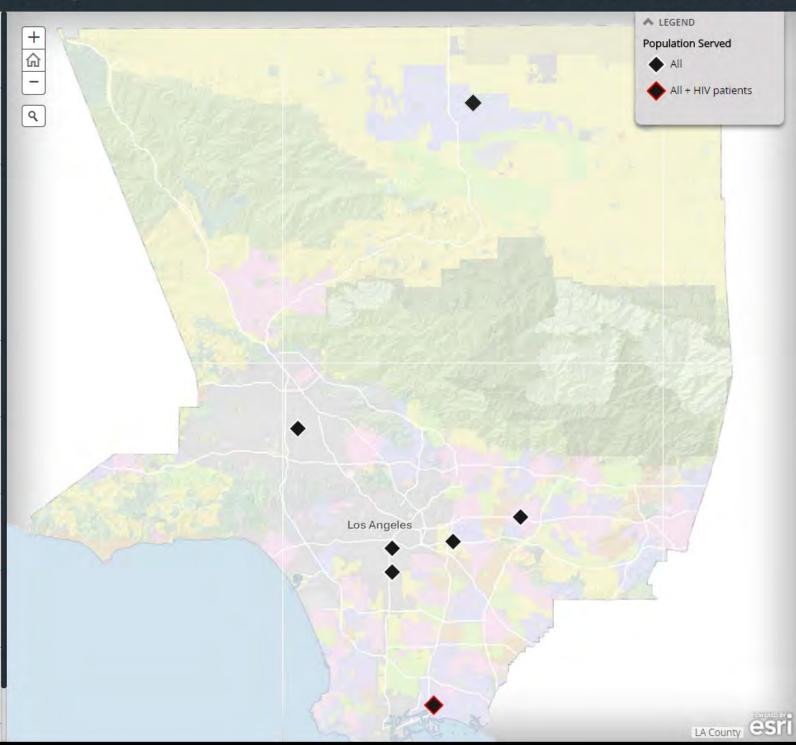
- Comprehensive Health Centers
- **Dental Schools**
- DHS Medical/Dental Education
- School-Based
- Could Not Afford Dental



- Dental Sites (All)
- 2 Community Clinics
  - Comprehensive Health Centers

Comprehensive Health Centers in Los Angeles that offer free or low-cost Dental Services.

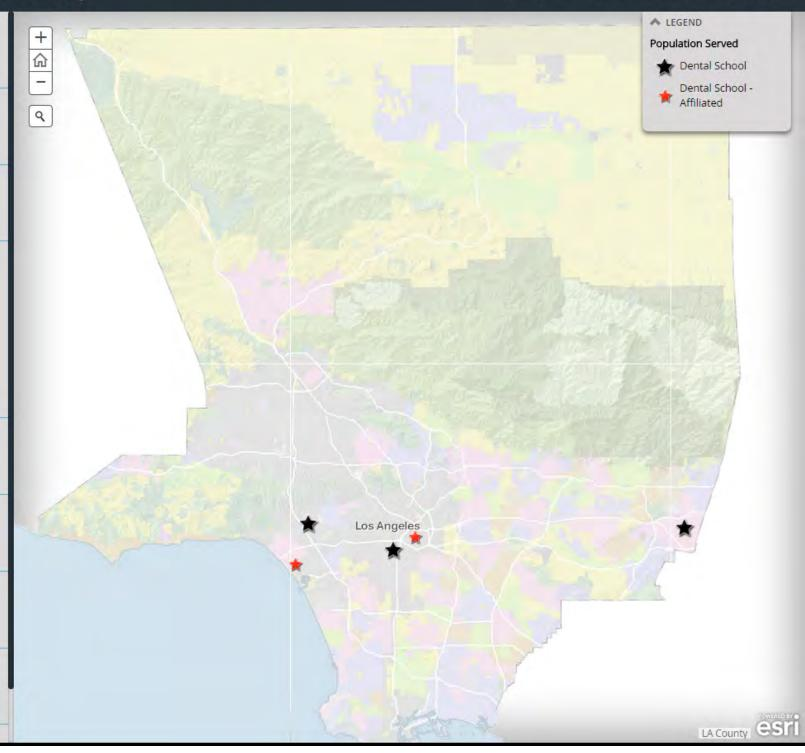
- **Dental Schools**
- DHS Medical/Dental Education
- School-Based
- Could Not Afford Dental Care



- Dental Sites (All)
- 2 Community Clinics
  - Comprehensive Health
  - 4 Dental Schools

Dental Schools in Los **Angeles County that** Provide free or low-cost dental services.

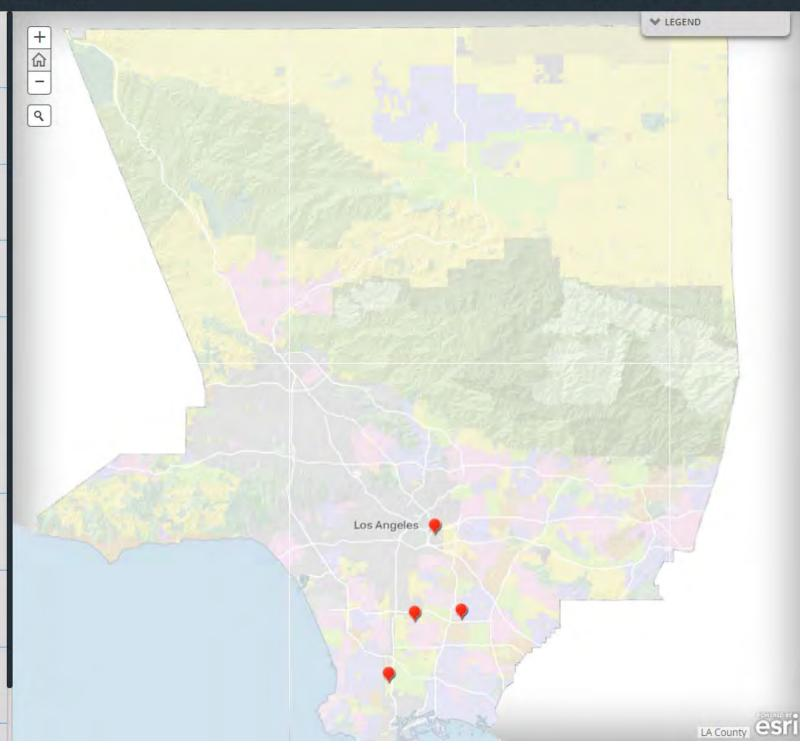
- DHS Medical/Dental Education
- School-Based
- Could Not Afford Dental Care



- Dental Sites (All)
- 2 Community Clinics
  - Comprehensive Health Centers
  - **Dental Schools**
  - DHS Medical/Dental Education

Department of Health Services (DHS) Medical and **Dental Education locations** in Los Angeles County.

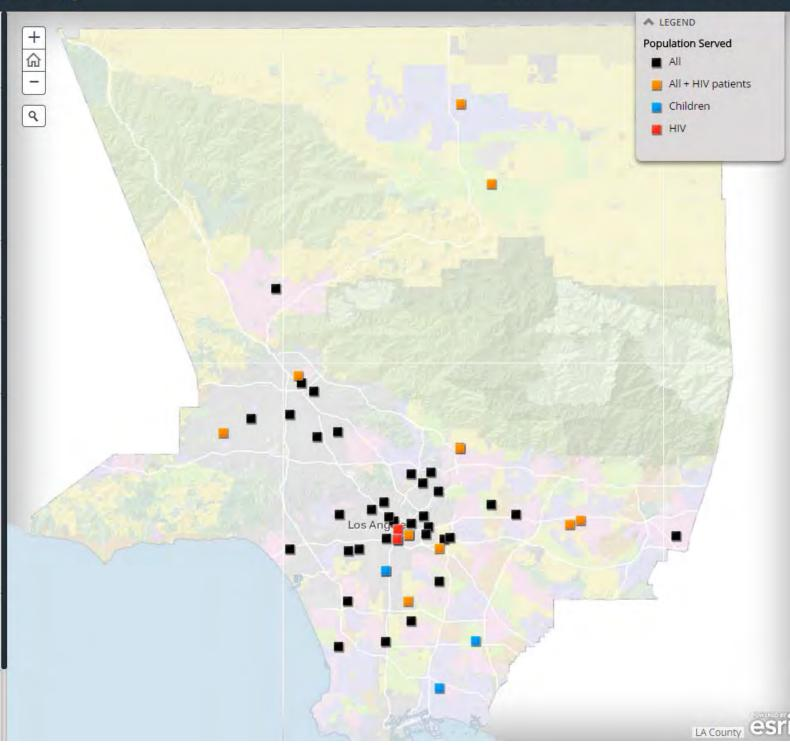
- School-Based
- Could Not Afford Dental Care



- Dental Sites (All)
- **Community Clinics**
- Comprehensive Health Centers
- **Dental Schools**
- DHS Medical/Dental Education
- 6 FQHC

Federally Qualified Health Centers (FQHC) in Los Angeles County that offer free or low-cost dental services.

- School-Based
- Could Not Afford Dental Care

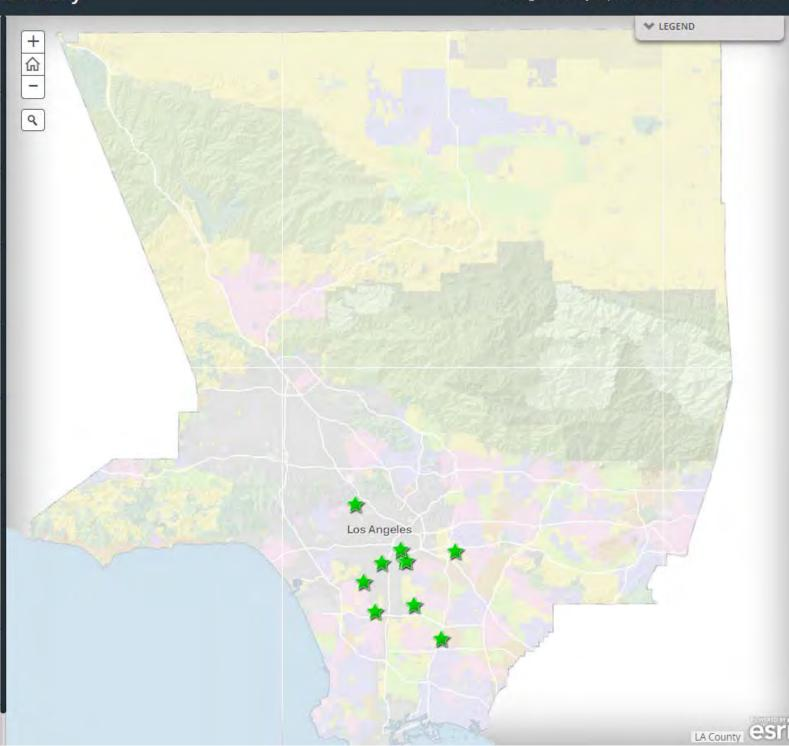


- Dental Sites (All)
- **Community Clinics**
- Comprehensive Health Centers
- **Dental Schools**
- DHS Medical/Dental Education
- 6 FQHC
- School-Based

School-based dental services in Los Angeles County.

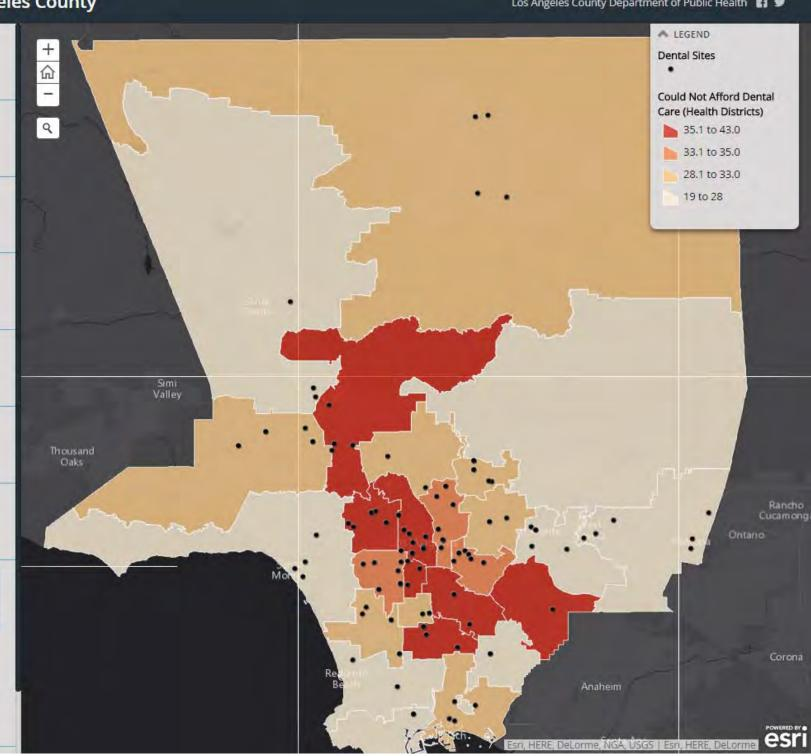
**Could Not Afford Dental** Care

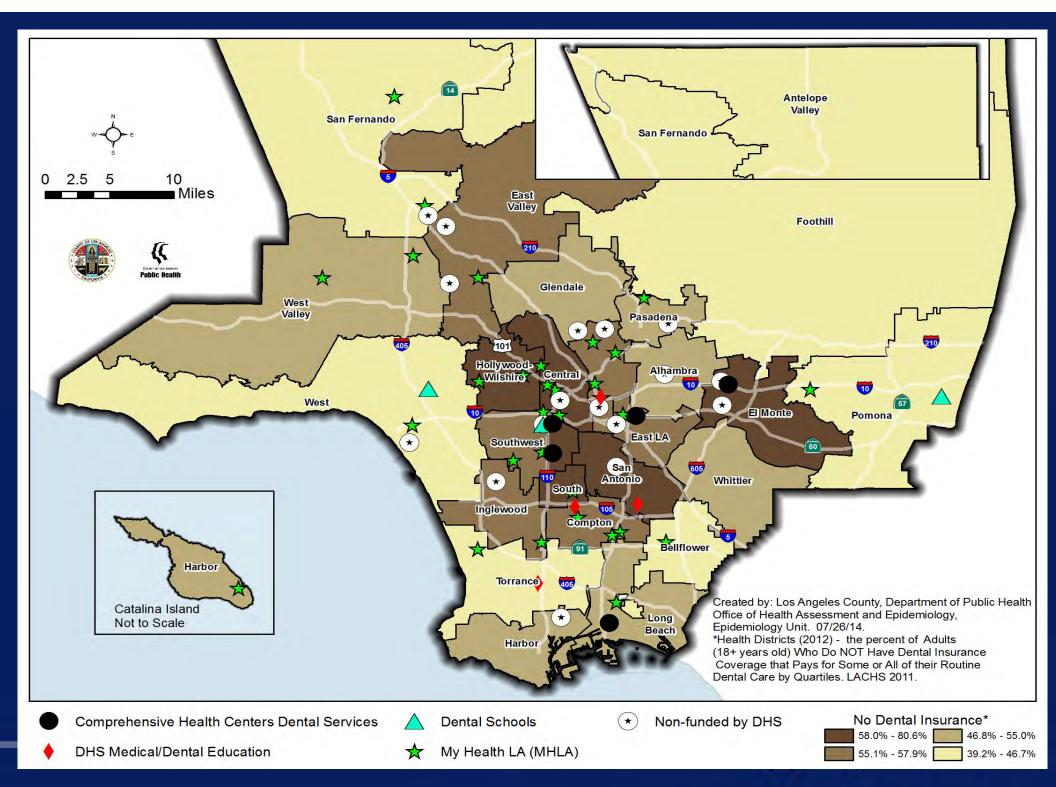
Have Dental Insurance



- Dental Sites (All)
- **Community Clinics**
- Comprehensive Health Centers
- **Dental Schools**
- DHS Medical/Dental Education
- 5 FQHC
- School-Based
- Could Not Afford Dental Care

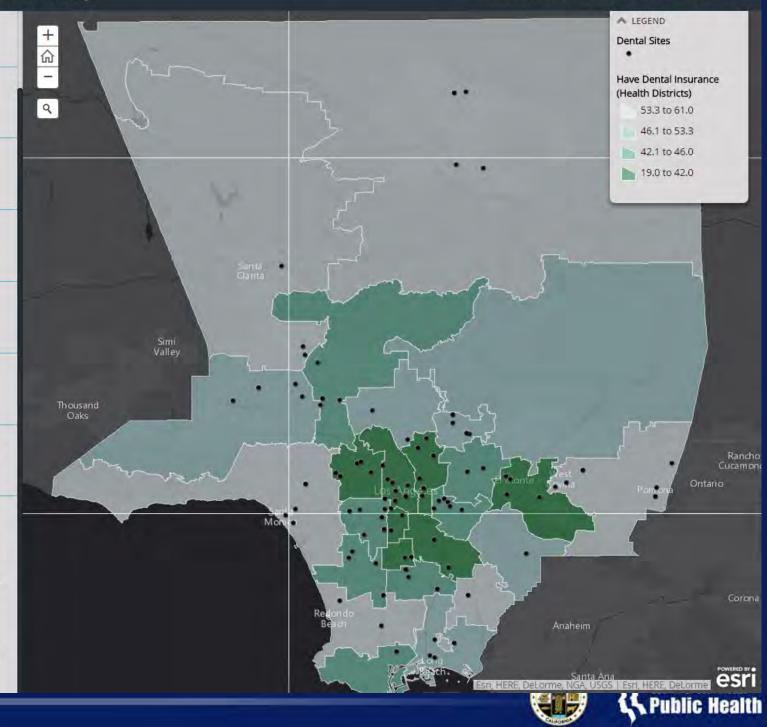
Percent of Adults (18+ years old) Unable to Obtain Dental Care (Including Check-Ups) (in the past year) Because They Could Not Afford it





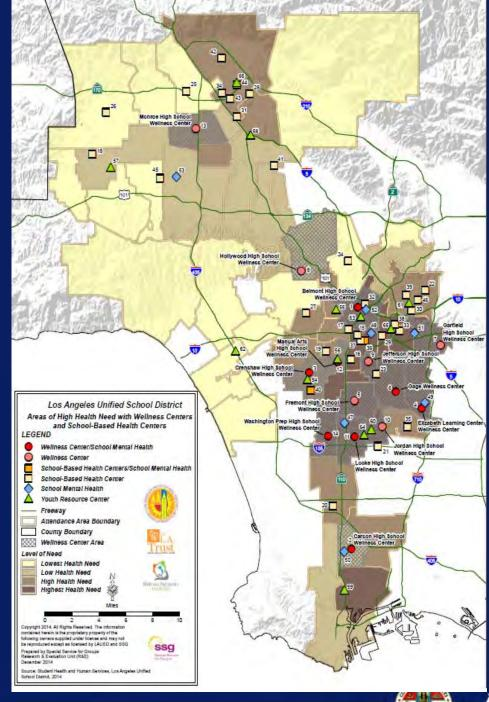
- **Community Clinics**
- Comprehensive Health Centers
- **Dental Schools**
- DHS Medical/Dental Education
- FQHC
- School-Based
- Could Not Afford Dental Care
- **Have Dental Insurance**

Percent of Adults (18+ years old) Who Have Dental Insurance Coverage that Pays for Some or All of their **Routine Dental Care** 



#### **LAUSD Map**

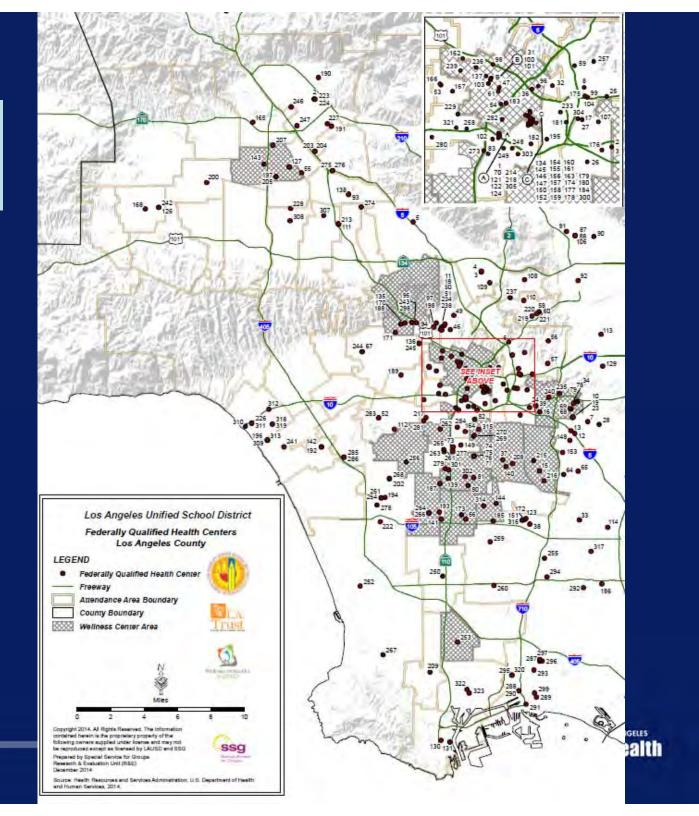
Areas of High Health Need with Wellness Centers and School-Based Health Centers







## LAUSD Map Federally Qualified Health Centers

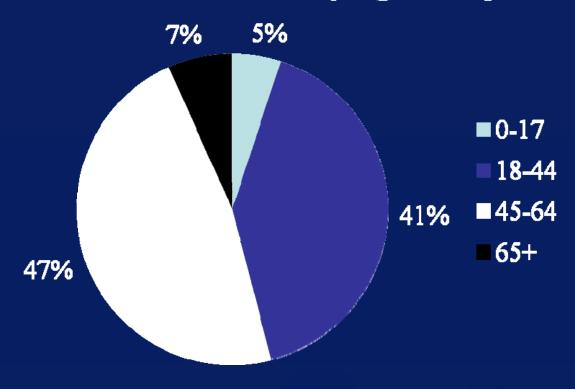


## Patient Demographics: AGE

#### **Number of Patients (FY 2012-13)**

Age Group	Number	Percent		
0-4	122	0.4		
5-14	753	2.6		
15-17	609	2.1		
18-24	2,310	7.8		
25-34	4,589	15.5		
35-44	5,189	17.6		
45-54	7,094	24.0		
55-64	6,919	23.4		
65+	1,990	6.7		
TOTAL	29,575	100.0		

### Utilization by Age Group





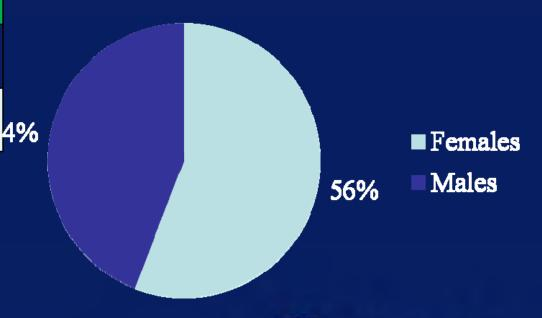


## Patient Demographics: GENDER

#### **Number of Patients (FY 2012-13)**

Gender	Number	Percent
Female	16,513	55.8
Male	13,060	44.2
Unknown	2	0.0
TOTAL	29,575	100.0

#### Utilization by Gender





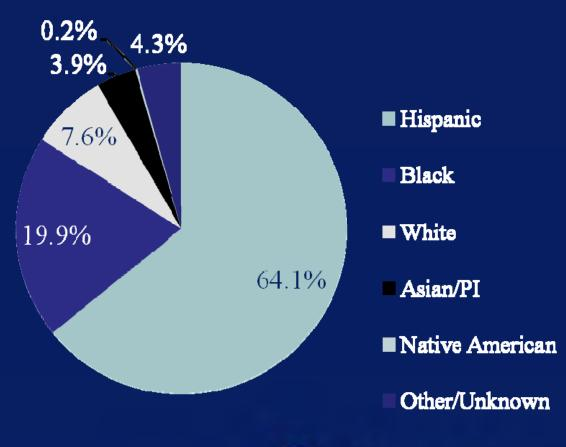


## Patient Demographics: RACE/ETHNICITY

#### **Number of Patients (FY 2012-13)**

Race/Ethnicity	Number	Percent		
IIianania	10.056	C / 1		
Hispanic	18,956	64.1		
Black	5,892	19.9		
White	2,242	7.6		
Asian/Pi	1,151	3.9		
Native American	71	0.2		
Other/Unknown	1,263	4.3		
TOTAL	29,575	100.0		

#### Utilization by Race/Ethnicity

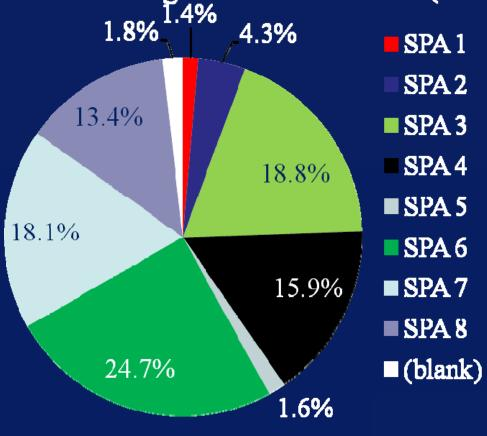






## Patient Demographics: Patients by SPA

## Percentage of Total Patients (FY 2012-13)





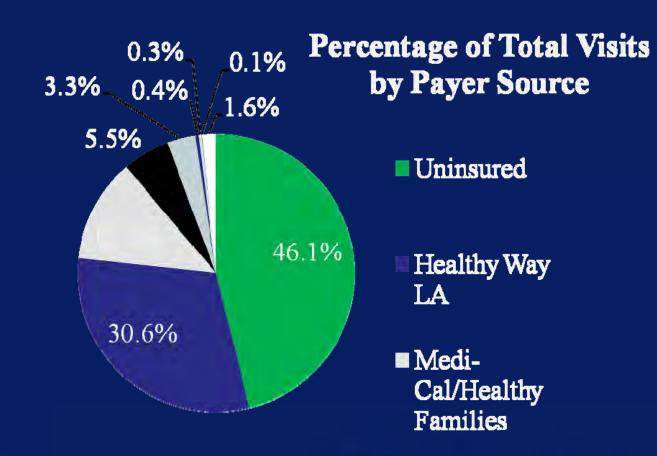
Note: SPA information derived from utilization by zip code





## Total Outpatient Visits by Payer Source

Outpatient Dental Visits by Payer Source (Fiscal Year 2012/2013)*		
Payer Source	Number	
Uninsured (HWLA Unmatched)	29,942	
Healthy Way LA Matched	19,868	
Medi-Cal/Healthy Families	7,868	
Seniors and Persons with		
Disabilities	3,577	
Medicare/Medi-Cal	2,130	
Private	265	
Medicare	195	
California Children's Services	47	
Unknown	1,024	
TOTAL	64,916	











## Fluoridation Status of LAC Cities & Adults That Could Not Afford Dental Care in 2014

## LAC City Fluoridation Status

- Optimally
- Nearly-Optimally
- Partially
- Non
- Los Angeles-Optimally

#### **Adults Not Afford Dental Care**

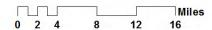
19%

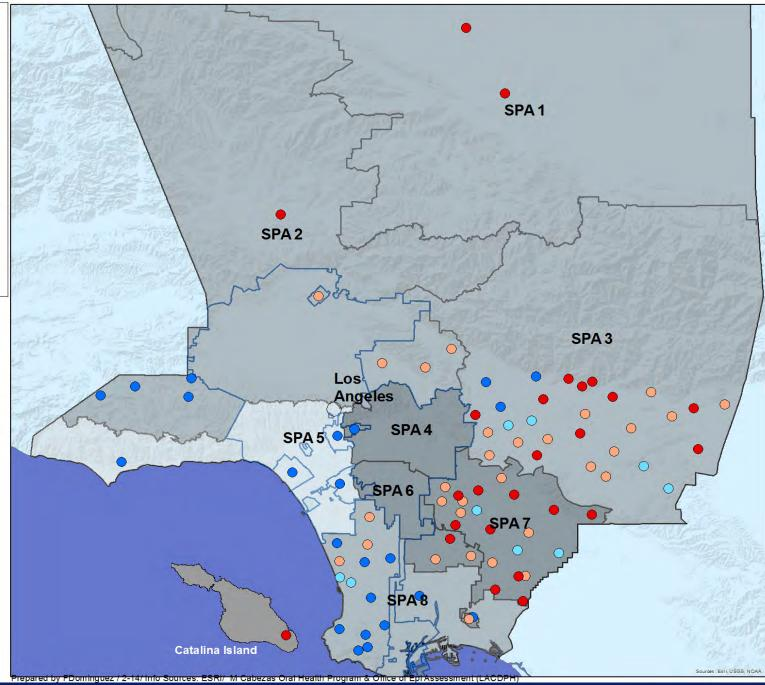
19% - 25.3%

25.4% - 31.7%

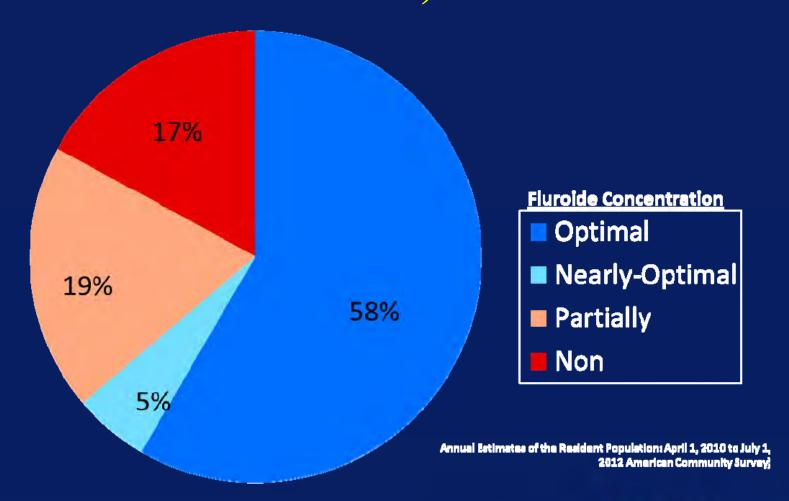
31.8% - 38%







## Percentage of LAC population on public water systems receiving fluoridated water (88 cities)







## Questions







Thank you!!



